PRZEGLĄD ELEKTROTECHNICZNY Vol 2018, Nr 1

Spis tre

| 01 | Mykhaylo ZAGIRNYAK, Viktoriya KOVALCHUK, Tetyana KORENKOVA - The automation of the procedure of the | 1 |
|--|---|---|
| 02 | electrohydraulic complex power harmonic analysis Borys BOROWIK - Power related to strain in tubular charges with conductive dies in the process of electrodynamical metal | 5 |
| 03 | forming Paweł CAŁA, Paweł BIEŃKOWSKI - The concept and design of an interstitial microwave hyperthermia antenna with | 9 |
| 04 05 | directional radiation characteristics Antoni CIEŚLA, Mikołaj SKOWRON - Magnetic fields as a source of energy in superconducting magnetic energy storage Andriy CZABAN, Marek LIS, Marcin CHRZAN, Andrzej SZAFRANIEC, Vitaliy LEVONIUK - Mathematical modelling of | 13 17 |
| 06 | transient processes in power supply grid with distributed parameters Andriy CZABAN, Marek LIS - The use of the Hamilton formalism for modelling of power systems with a synchronous motors | 21 |
| 07 | and susceptible transmission of mechanical power Ivo DOLEŽEL, Václav KOTLAN, Roman HAMAR , David PÁNEK - Numerical Solution of Electroheat Problems with Time- | 25 |
| 08 | varying Geometries Paweł DRZYMAŁA, Henryk WELFLE - Calculation and experimental verification of additional losses occurring in the tie plate | 29 |
| 09 | of yokes a large transformers Janusz FLASZA, Paweł MATUSZCZYK - Electromobility in Polnad in the light of RES systems | 33 |
| 10 | Aleksander GASIORSKI, Zdzisław POSYŁEK, Paweł KIEŁBASA - Problems of voltage asymmetry of high frequency capacitor banks used for induction heating | 37 |
| 11 | Paweł JABŁOŃSKI, Dariusz KUSIAK, Zygmunt PIĄTEK, Tomasz SZCZEGIELNIAK - The effect of busbar shape and arrangement on currents and power losses in 3-phase busducts with two busbars per phase | 41 |
| 12 13 | Arkadiusz JANKOWSKI, Konrad JĘDRYS, Joanna KOZIEŁ – Iron –based superconductors – development prospects Tomasz KĄDZIOŁKA, Maciej KRYŚ, Artur WIERTEK - Analysis of power loss and temperature distribution in low voltage | 45 49 |
| 14 | switchgear – coupled analysis EM + CFD in ANSYS software Grzegorz KOMARZYNIEC, Michał MAJKA - The influence of the geometry and resistance of the high voltage winding of the HTS transformer on the inrush current parameters | 53 |
| 15 | Ewa KORZENIEWSKA, Ilona GAŁĄZKA-CZARNECKA, Andrzej CZARNECKI, Agnieszka PIEKARSKA, Andrzej KRAWCZYK - Influence of PEF on antocyjans in wine | 57 |
| 16 | Andrzej KRAWCZYK, Ewa KORZENIEWSKA, Ewa ŁADA-TONDYRA - Magnetophosphenes – history and contemporary implications | 61 |
| 17 18 | Klaudia KUCZEK, Danuta PLIŚ - Simulation study of brushless doubly-fed machine (BDFM) Paweł NIEDBALSKI, Łukasz KARPIŃSKI, Paweł OGNIEWSKI, Stefan F. FILIPOWICZ - Use of spectral analysis for the CFM | 65 69 |
| 19 | / aEEG trend Henryk NOGA, Dominika OLSZEWSKA, Paweł PTAK, Tomasz PRAUZNER, Piotr MIGO - Study and simulation of | 73 |
| 20 | electromagnetic field interactions on microbial growth Anna PŁAWIAK-MOWNA, Małgorzata MAZURKIEWICZ - On Effectiveness of Human Cell Nuclei Detection Depending on | 77 |
| 20 | Digital Image Color Representation | ., |
| 21 | Andrzei POPENDA - Modelling of BLDC motor energized by different converter systems | Q1 |
| 21 22 | Andrzej POPENDA - Modelling of BLDC motor energized by different converter systems Andrzej POPENDA - Modelling of multi-phase BLDC motor | 81 85 |
| 22 | Andrzej POPENDA - Modelling of multi-phase BLDC motor | 85 |
| | Andrzej POPENDA - Modelling of multi-phase BLDC motor Tomasz PRAUZNER, Paweł PTAK - Modeling and simulation of the magnetic field induction sensor Tomasz RYMARCZYK, Przemysław ADAMKIEWICZ, Jan SIKORA - Implementation Image Analysis and Optimization | |
| 22 23 | Andrzej POPENDA - Modelling of multi-phase BLDC motor Tomasz PRAUZNER, Paweł PTAK - Modeling and simulation of the magnetic field induction sensor | 85 89 |
| 22 23 24 | Andrzej POPENDA - Modelling of multi-phase BLDC motor Tomasz PRAUZNER, Paweł PTAK - Modeling and simulation of the magnetic field induction sensor Tomasz RYMARCZYK, Przemysław ADAMKIEWICZ, Jan SIKORA - Implementation Image Analysis and Optimization Techniques in e-Medicus System Tomasz RYMARCZYK, Jakub SZUMOWSKI, Przemysław ADAMKIEWICZ, P TCHÓRZEWSKI, Jan SIKORA - Moisture Wall Inspection Using Electrical Tomography Measurements Ryszard SIKORA , Stanisław PAWŁOWSKI - On certain aspects of application of fractional derivatives in the | 85 89 93 |
| 22 23 24 25 26 27 | Andrzej POPENDA - Modelling of multi-phase BLDC motor Tomasz PRAUZNER, Paweł PTAK - Modeling and simulation of the magnetic field induction sensor Tomasz RYMARCZYK, Przemysław ADAMKIEWICZ, Jan SIKORA - Implementation Image Analysis and Optimization Techniques in e-Medicus System Tomasz RYMARCZYK, Jakub SZUMOWSKI, Przemysław ADAMKIEWICZ, P TCHÓRZEWSKI, Jan SIKORA - Moisture Wall Inspection Using Electrical Tomography Measurements Ryszard SIKORA , Stanisław PAWŁOWSKI - On certain aspects of application of fractional derivatives in the electromagnetism Witold SYGOCKI, Ewa KORZENIEWSKA - Impact Factor (IF) true or false? | 85 89 93 97 101 |
| 22 23 24 25 26 | Andrzej POPENDA - Modelling of multi-phase BLDC motor Tomasz PRAUZNER, Paweł PTAK - Modeling and simulation of the magnetic field induction sensor Tomasz RYMARCZYK, Przemysław ADAMKIEWICZ, Jan SIKORA - Implementation Image Analysis and Optimization Techniques in e-Medicus System Tomasz RYMARCZYK, Jakub SZUMOWSKI, Przemysław ADAMKIEWICZ, P TCHÓRZEWSKI, Jan SIKORA - Moisture Wall Inspection Using Electrical Tomography Measurements Ryszard SIKORA , Stanisław PAWŁOWSKI - On certain aspects of application of fractional derivatives in the electromagnetism Witold SYGOCKI, Ewa KORZENIEWSKA - Impact Factor (IF) true or false? Dariusz SZTAFROWSKI, Kazimierz KULICZKOWSKI, Bożena JAŹWIEC, Jacek GUMIELA - Effect of static magnetic field and Busulfan on HL- 60 cell apoptosis | 85 89 93 97 101 |
| 22 23 24 25 26 27 | Andrzej POPENDA - Modelling of multi-phase BLDC motor Tomasz PRAUZNER, Paweł PTAK - Modeling and simulation of the magnetic field induction sensor Tomasz RYMARCZYK, Przemysław ADAMKIEWICZ, Jan SIKORA - Implementation Image Analysis and Optimization Techniques in e-Medicus System Tomasz RYMARCZYK, Jakub SZUMOWSKI, Przemysław ADAMKIEWICZ, P TCHÓRZEWSKI, Jan SIKORA - Moisture Wall Inspection Using Electrical Tomography Measurements Ryszard SIKORA , Stanisław PAWŁOWSKI - On certain aspects of application of fractional derivatives in the electromagnetism Witold SYGOCKI, Ewa KORZENIEWSKA - Impact Factor (IF) true or false? Dariusz SZTAFROWSKI, Kazimierz KULICZKOWSKI, Bożena JAŹWIEC, Jacek GUMIELA - Effect of static magnetic field and Busulfan on HL- 60 cell apoptosis Dariusz SZTAFROWSKI, Jacek GUMIELA - Analysis of technical possibilities of reduction of the corona effect based on digital simulations of the electric field intensity by phase wires of overhead power lines | 85 89 93 97 101 |
| 22 23 24 25 26 27 28 | Andrzej POPENDA - Modelling of multi-phase BLDC motor Tomasz PRAUZNER, Paweł PTAK - Modeling and simulation of the magnetic field induction sensor Tomasz RYMARCZYK, Przemysław ADAMKIEWICZ, Jan SIKORA - Implementation Image Analysis and Optimization Techniques in e-Medicus System Tomasz RYMARCZYK, Jakub SZUMOWSKI, Przemysław ADAMKIEWICZ, P TCHÓRZEWSKI, Jan SIKORA - Moisture Wall Inspection Using Electrical Tomography Measurements Ryszard SIKORA , Stanisław PAWŁOWSKI - On certain aspects of application of fractional derivatives in the electromagnetism Witold SYGOCKI, Ewa KORZENIEWSKA - Impact Factor (IF) true or false? Dariusz SZTAFROWSKI, Kazimierz KULICZKOWSKI, Bożena JAŹWIEC, Jacek GUMIELA - Effect of static magnetic field and Busulfan on HL- 60 cell apoptosis Dariusz SZTAFROWSKI, Jacek GUMIELA - Analysis of technical possibilities of reduction of the corona effect based on | 85 89 93 97 101 105 109 |
| 22 23 24 25 26 27 28 29 | Andrzej POPENDA - Modelling of multi-phase BLDC motor Tomasz PRAUZNER, Paweł PTAK - Modeling and simulation of the magnetic field induction sensor Tomasz RYMARCZYK, Przemysław ADAMKIEWICZ, Jan SIKORA - Implementation Image Analysis and Optimization Techniques in e-Medicus System Tomasz RYMARCZYK, Jakub SZUMOWSKI, Przemysław ADAMKIEWICZ, P TCHÓRZEWSKI, Jan SIKORA - Moisture Wall Inspection Using Electrical Tomography Measurements Ryszard SIKORA , Stanisław PAWŁOWSKI - On certain aspects of application of fractional derivatives in the electromagnetism Witold SYGOCKI, Ewa KORZENIEWSKA - Impact Factor (IF) true or false? Dariusz SZTAFROWSKI, Kazimierz KULICZKOWSKI, Bożena JAŹWIEC, Jacek GUMIELA - Effect of static magnetic field and Busulfan on HL- 60 cell apoptosis Dariusz SZTAFROWSKI, Jacek GUMIELA - Analysis of technical possibilities of reduction of the corona effect based on digital simulations of the electric field intensity by phase wires of overhead power lines Mykhaylo ZAGIRNYAK, Viacheslav PRUS - The special features of the change of electromagnetic parameters of electric | 85 89 93 97 101 105 109 113 |
| 22 23 24 25 26 27 28 29 30 | Andrzej POPENDA - Modelling of multi-phase BLDC motor Tomasz PRAUZNER, Paweł PTAK - Modeling and simulation of the magnetic field induction sensor Tomasz RYMARCZYK, Przemysław ADAMKIEWICZ, Jan SIKORA - Implementation Image Analysis and Optimization Techniques in e-Medicus System Tomasz RYMARCZYK, Jakub SZUMOWSKI, Przemysław ADAMKIEWICZ, P TCHÓRZEWSKI, Jan SIKORA - Moisture Wall Inspection Using Electrical Tomography Measurements Ryszard SIKORA , Stanisław PAWŁOWSKI - On certain aspects of application of fractional derivatives in the electromagnetism Witold SYGOCKI, Ewa KORZENIEWSKA - Impact Factor (IF) true or false? Dariusz SZTAFROWSKI, Kazimierz KULICZKOWSKI, Bożena JAŹWIEC, Jacek GUMIELA - Effect of static magnetic field and Busulfan on HL- 60 cell apoptosis Dariusz SZTAFROWSKI, Jacek GUMIELA - Analysis of technical possibilities of reduction of the corona effect based on digital simulations of the electric field intensity by phase wires of overhead power lines Mykhaylo ZAGIRNYAK, Viacheslav PRUS - The special features of the change of electromagnetic parameters of electric machines with long mean-time between failures Bartłomiej ZUBRZAK, Paweł BIEŃKOWSKI - 50 Hz pulse magnetic field measurements –metrological possibilities of | 85 89 93 97 101 105 109 113 117 |
| 22 23 24 25 26 27 28 29 30 31 32 33 | Andrzej POPENDA - Modelling of multi-phase BLDC motor Tomasz PRAUZNER, Paweł PTAK - Modeling and simulation of the magnetic field induction sensor Tomasz RYMARCZYK, Przemysław ADAMKIEWICZ, Jan SIKORA - Implementation Image Analysis and Optimization Techniques in e-Medicus System Tomasz RYMARCZYK, Jakub SZUMOWSKI, Przemysław ADAMKIEWICZ, P TCHÓRZEWSKI, Jan SIKORA - Moisture Wall Inspection Using Electrical Tomography Measurements Ryszard SIKORA , Stanisław PAWŁOWSKI - On certain aspects of application of fractional derivatives in the electromagnetism Witold SYGOCKI, Ewa KORZENIEWSKA - Impact Factor (IF) true or false? Dariusz SZTAFROWSKI, Kazimierz KULICZKOWSKI, Bożena JAŹWIEC, Jacek GUMIELA - Effect of static magnetic field and Busulfan on HL- 60 cell apoptosis Dariusz SZTAFROWSKI, Jacek GUMIELA - Analysis of technical possibilities of reduction of the corona effect based on digital simulations of the electric field intensity by phase wires of overhead power lines Mykhaylo ZAGIRNYAK, Viacheslav PRUS - The special features of the change of electromagnetic parameters of electric machines with long mean-time between failures Bartomiej ZUBRZAK, Paweł BIEŃKOWSKI - 50 Hz pulse magnetic field measurements –metrological possibilities of magnetic field meters Ryszard KACPRZYK, Agnieszka PLEBAN-OKOPNA - Dependence of the piezoelectric coefficient d ₃₃ on the static pressure for non-uniform polymeric layered structures Krzysztof PRZYBYŁA - Verification of power losses in the gate circuit in selected MOSFET transistors based on Si and SiC | 85 89 93 97 101 105 109 113 117 121 125 129 |
| 22 23 24 25 26 27 28 29 30 31 32 33 34 | Andrzej POPENDA - Modelling of multi-phase BLDC motor Tomasz PRAUZNER, Paweł PTAK - Modeling and simulation of the magnetic field induction sensor Tomasz RYMARCZYK, Przemysław ADAMKIEWICZ, Jan SIKORA - Implementation Image Analysis and Optimization Techniques in e-Medicus System Tomasz RYMARCZYK, Jakub SZUMOWSKI, Przemysław ADAMKIEWICZ, P TCHÓRZEWSKI, Jan SIKORA - Moisture Wall Inspection Using Electrical Tomography Measurements Ryszard SIKORA , Stanisław PAWŁOWSKI - On certain aspects of application of fractional derivatives in the electromagnetism Witold SYGOCKI, Ewa KORZENIEWSKA - Impact Factor (IF) true or false? Dariusz SZTAFROWSKI, Kazimierz KULICZKOWSKI, Bożena JAŹWIEC, Jacek GUMIELA - Effect of static magnetic field and Busulfan on HL- 60 cell apoptosis Dariusz SZTAFROWSKI, Jacek GUMIELA - Analysis of technical possibilities of reduction of the corona effect based on digital simulations of the electric field intensity by phase wires of overhead power lines Mykhaylo ZAGIRNYAK, Viacheslav PRUS - The special features of the change of electromagnetic parameters of electric machines with long mean-time between failures Bartłomiej ZUBRZAK, Paweł BIEŃKOWSKI - 50 Hz pulse magnetic field measurements –metrological possibilities of magnetic field meters Ryszard KACPRZYK, Agnieszka PLEBAN-OKOPNA - Dependence of the piezoelectric coefficient d ₃₃ on the static pressure for non-uniform polymeric layered structures Krzysztof PRZYBYŁA - Verification of power losses in the gate circuit in selected MOSFET transistors based on Si and SiC Zbigniew ŁUKASIK, Andriy CZABAN, Andrzej SZAFRANIEC, Vołodymyr ŻUK - The mathematical model of the drive system with asynchronous motor and vertical pump | 85 89 93 97 101 105 109 113 117 121 125 129 133 |
| 22 23 24 25 26 27 28 29 30 31 32 33 34 35 | Andrzej POPENDA - Modelling of multi-phase BLDC motor Tomasz PRAUZNER, Paweł PTAK - Modeling and simulation of the magnetic field induction sensor Tomasz RYMARCZYK, Przemysław ADAMKIEWICZ, Jan SIKORA - Implementation Image Analysis and Optimization Techniques in e-Medicus System Tomasz RYMARCZYK, Jakub SZUMOWSKI, Przemysław ADAMKIEWICZ, P TCHÓRZEWSKI, Jan SIKORA - Moisture Wall Inspection Using Electrical Tomography Measurements Ryszard SIKORA, Stanisław PAWŁOWSKI - On certain aspects of application of fractional derivatives in the electromagnetism Witold SYGOCKI, Ewa KORZENIEWSKA - Impact Factor (IF) true or false? Dariusz SZTAFROWSKI, Kazimierz KULICZKOWSKI, Bożena JAŹWIEC, Jacek GUMIELA - Effect of static magnetic field and Busulfan on HL- 60 cell apoptosis Dariusz SZTAFROWSKI, Jacek GUMIELA - Analysis of technical possibilities of reduction of the corona effect based on digital simulations of the electric field intensity by phase wires of overhead power lines Mykhaylo ZAGIRNYAK, Viacheslav PRUS - The special features of the change of electromagnetic parameters of electric machines with long mean-time between failures Bartomiej ZUBRZAK, Paweł BIEŃKOWSKI - 50 Hz pulse magnetic field measurements –metrological possibilities of magnetic field meters Ryszard KACPRZYK, Agnieszka PLEBAN-OKOPNA - Dependence of the piezoelectric coefficient d ₃₃ on the static pressure for non-uniform polymeric layered structures Krzysztof PRZYBYŁA - Verification of power losses in the gate circuit in selected MOSFET transistors based on Si and SiC Zbigniew ŁUKASIK, Andriy CZABAN, Andrzej SZAFRANIEC, Volodymyr ZUK - The mathematical model of the drive system with asynchronous motor and vertical pump Joanna KULAWIK - Comparison of selected methods of characteristic point detection in satellite images | 85 89 93 97 101 105 109 113 117 121 125 129 133 |
| 22 23 24 25 26 27 28 29 30 31 32 33 34 35 36 37 | Andrzej POPENDA - Modelling of multi-phase BLDC motor Tomasz PRAUZNER, Paweł PTAK - Modeling and simulation of the magnetic field induction sensor Tomasz RYMARCZYK, Przemysław ADAMKIEWICZ, Jan SIKORA - Implementation Image Analysis and Optimization Techniques in e-Medicus System Tomasz RYMARCZYK, Jakub SZUMOWSKI, Przemysław ADAMKIEWICZ, P TCHÓRZEWSKI, Jan SIKORA - Moisture Wall Inspection Using Electrical Tomography Measurements Ryszard SIKORA , Stanisław PAWŁOWSKI - On certain aspects of application of fractional derivatives in the electromagnetism Witold SYGOCKI, Ewa KORZENIEWSKA - Impact Factor (IF) true or false? Dariusz SZTAFROWSKI, Kazimierz KULICZKOWSKI, Bożena JAŹWIEC, Jacek GUMIELA - Effect of static magnetic field and Busulfan on HL- 60 cell apoptosis Dariusz SZTAFROWSKI, Jacek GUMIELA - Analysis of technical possibilities of reduction of the corona effect based on digital simulations of the electric field intensity by phase wires of overhead power lines Mykhaylo ZAGIRNYAK, Viacheslav PRUS - The special features of the change of electromagnetic parameters of electric machines with long mean-time between failures Bartomiej ZUBRZAK, Paweł BIEŃKOWSKI - 50 Hz pulse magnetic field measurements –metrological possibilities of magnetic field meters Ryszard KACPRZYK, Agnieszka PLEBAN-OKOPNA - Dependence of the piezoelectric coefficient d ₃₃ on the static pressure for non-uniform polymeric layered structures Krzysztof PRZYBYLA - Verification of power losses in the gate circuit in selected MOSFET transistors based on Si and SiC Zbigniew ŁUKASIK, Andriy CZABAN, Andrzej SZAFRANIEC, Volodymyr ZUK - The mathematical model of the drive system with asynchronous motor and vertical pump Joanna KULAWIK - Comparison of selected methods of characteristic point detection in satellite images Bogdan SAPINSKI, Andrzej MATRAS - Numerical analysis of harvester with linear magnetorheological damping Krzysztof MAKOWSKI, Aleksander LEICH - Improving performance of a single-phase self-excited induction gener | 85 89 93 97 101 105 109 113 117 121 125 129 133 139 144 148 |
| 22 23 24 25 26 27 28 29 30 31 32 33 34 35 36 | Andrzej POPENDA - Modelling of multi-phase BLDC motor Tomasz PRAUZNER, Paweł PTAK - Modeling and simulation of the magnetic field induction sensor Tomasz RYMARCZYK, Przemysław ADAMKIEWICZ, Jan SIKORA - Implementation Image Analysis and Optimization Techniques in e-Medicus System Tomasz RYMARCZYK, Jakub SZUMOWSKI, Przemysław ADAMKIEWICZ, P TCHÓRZEWSKI, Jan SIKORA - Moisture Wall Inspection Using Electrical Tomography Measurements Ryszard SIKORA, Stanisław PAWŁOWSKI - On certain aspects of application of fractional derivatives in the electromagnetism Witold SYGOCKI, Ewa KORZENIEWSKA - Impact Factor (IF) true or false? Dariusz SZTAFROWSKI, Kazimierz KULICZKOWSKI, Bożena JAŹWIEC, Jacek GUMIELA - Effect of static magnetic field and Busulfan on HL- 60 cell apoptosis Dariusz SZTAFROWSKI, Jacek GUMIELA - Analysis of technical possibilities of reduction of the corona effect based on digital simulations of the electric field intensity by phase wires of overhead power lines Mykhaylo ZAGIRNYAK, Viacheslav PRUS - The special features of the change of electromagnetic parameters of electric machines with long mean-time between failures Barttomiej ZUBRZAK, Paweł BIENKOWSKI - 50 Hz pulse magnetic field measurements –metrological possibilities of magnetic field meters Ryszard KACPRZYK, Agnieszka PLEBAN-OKOPNA - Dependence of the piezoelectric coefficient d ₃₃ on the static pressure for non-uniform polymeric layered structures Krzysztof FRZYBYKA - Verification of power losses in the gate circuit in selected MOSFET transistors based on Si and SiC Zbigniew ŁUKASIK, Andriz CZBAN, Andrzej SZAFRANIEC, Volodymyr ŻUK - The mathematical model of the drive system with asynchronous motor and vertical pump Joanna KULAWIK - Comparison of selected methods of characteristic point detection in satellite images Bogdan SAPINSKI, Andrzej MATRAS - Numerical analysis of harvester with linear magnetorheological damping Krzysztof MAKOWSKI, Aleksander LEICH - Improving performance of a single-phase self-excited induction genera | 85 89 93 97 101 105 109 113 117 121 125 129 133 139 144 |
| 22 23 24 25 26 27 28 29 30 31 32 33 34 35 36 37 | Andrzej POPENDA - Modelling of multi-phase BLDC motor Tomasz PRAUZNER, Paweł PTAK - Modeling and simulation of the magnetic field induction sensor Tomasz RYMARCZYK, Przemysław ADAMKIEWICZ, Jan SIKORA - Implementation Image Analysis and Optimization Techniques in e-Medicus System Tomasz RYMARCZYK, Jakub SZUMOWSKI, Przemysław ADAMKIEWICZ, P TCHÓRZEWSKI, Jan SIKORA - Moisture Wall Inspection Using Electrical Tomography Measurements Ryszard SIKORA , Stanisław PAWŁOWSKI - On certain aspects of application of fractional derivatives in the electromagnetism Witold SYGOCKI, Ewa KORZENIEWSKA - Impact Factor (IF) true or false? Dariusz SZTAFROWSKI, Kazimierz KULICZKOWSKI, Bożena JAŻWIEC, Jacek GUMIELA - Effect of static magnetic field and Busulfan on HL- 60 cell apoptosis Dariusz SZTAFROWSKI, Jacek GUMIELA - Analysis of technical possibilities of reduction of the corona effect based on digital simulations of the electric field intensity by phase wires of overhead power lines Mykhaylo ZAGIRNYAK, Viacheslav PRUS - The special features of the change of electromagnetic parameters of electric machines with long mean-time between failures Barttomiej ZUBRZAK, Paweł BIEŃKOWSKI - 50 Hz pulse magnetic field measurements –metrological possibilities of magnetic field meters Ryszard KACPRZYK, Agnieszka PLEBAN-OKOPNA - Dependence of the piezoelectric coefficient <i>d</i> ₃₃ on the static pressure for non-uniform polymeric layered structures Krzysztof PRZYBYLA - Verification of power losses in the gate circuit in selected MOSFET transistors based on Si and SiC Zbigniew ŁUKASIK, Andriy CZABAN, Andrzej SZAFRANIEC, Volodymyr ŻUK - The mathematical model of the drive system with asynchronous motor and vertical pump Joanna KULAWIK - Comparison of selected methods of characteristic point detection in satellite images Bogdan SAPIŃSKI, Adkesander LEICH - Improving performance of a single-phase self-excited induction generator by modification of an excitation winding Irbulat UTEPBERGENOV, Maksat KALIMOLDAEV, Iouliia SKLIAROV | 85 89 93 97 101 105 109 113 117 121 125 129 133 139 144 148 |
| 22 23 24 25 26 27 28 29 30 31 32 33 34 35 36 37 38 | Andrzej POPENDA - Modelling of multi-phase BLDC motor Tomasz PRAUZNER, Pawel PTAK - Modeling and simulation of the magnetic field induction sensor Tomasz RYMARCZYK, Przemysław ADAMKIEWICZ, Jan SIKORA - Implementation Image Analysis and Optimization Techniques in e-Medicus System Tomasz RYMARCZYK, Jakub SZUMOWSKI, Przemysław ADAMKIEWICZ, P TCHÓRZEWSKI, Jan SIKORA - Moisture Wall Inspection Using Electrical Tomography Measurements Ryszard SIKORA , Stanisław PAWLOWSKI - On certain aspects of application of fractional derivatives in the electromagnetism Witold SYGOCKI, Ewa KORZENIEWSKA - Impact Factor (IF) true or false? Dariusz SZTAFROWSKI, Kazimierz KULICZKOWSKI, Bożena JAŻWIEC, Jacek GUMIELA - Effect of static magnetic field and Busulfan on HL - 60 cell apoptosis Dariusz SZTAFROWSKI, Jacek GUMIELA - Analysis of technical possibilities of reduction of the corona effect based on digital simulations of the electric field intensity by phase wires of overhead power lines Mykhaylo ZAGIRNYAK, Viacheslav PRUS - The special features of the change of electromagnetic parameters of electric machines with long mean-time between failures Barttomiej ZUBRZAK, Pawel BIEŃKOWSKI - 50 Hz pulse magnetic field measurements –metrological possibilities of magnetic field meters Ryszard KACPRZYK, Agnieszka PLEBAN-OKOPNA - Dependence of the piezoelectric coefficient d ₃₄ on the static pressure for non-uniform polymeric layered structures Krzysztof PRZYBYŁA - Verification of power losses in the gate circuit in selected MOSFET transistors based on Si and SiC Zbigniew ŁUKASIK, Andrig ZZBARA, Andrzej SZAFRANIEC, Volodymyr ŻUK - The mathematical model of the drive system with asynchronous motor and vertical pump Joanna KULAWIK - Comparison of selected methods of characteristic point detection in satellite images Bogdan SAPIŃSKI, Aleksander LEICH - Improving performance of a single-phase self-excited induction generator by modification of an excitation winding Irbulat UTEPBERGENOY, Maksat KALIMOLDAEV, Iouliia SKLIAROVA | 85 89 93 97 101 105 109 113 117 121 125 129 133 139 144 148 152 |

¹Uzhgorod National University, Ukraine, ²Mukachevo State University, Ukraine, ³State Higher School in Oswiecim, Poland

doi:10.15199/48.2018.01.41

Triboelectricity and construction of power generators based on it

Abstract The topic of using tribolectrics as a promising source of energy has been actualized in this article. The data on the main types of generators in triboelectricity have been analyzed. The schematic solutions for the application of tribogenerators in various devices based on electronic modules of various manufacturers have been presented. The conclusion about the high efficiency of the use of tribogenerators in applied devices, when combined with other energy sources and accumulating it with super capacitors has been made.

Streszczenie: Artykuł dotyczy tematu wykorzystania efektu tryboelektrycznego jako obiecującego żródła energii. Przeanalizowano techniczne parametry głównych typów generatorów w tryboelektrown. Przedstawione schemotechniczne rozwiązania w zakresie zastosowania trybogeneratorów. Wykazano dużą efektywnośći połączenia trybogeneratorów z innymi Źródłami energii i superkondensatorami dla akumulowania energii. Efekt tryboelektryczny i generator, zbudowany na jego podstawie

Keywords: harvesting technology, energy generator, triboelectricity. Słowa kluczowe: efekt tryboelektryczny, źródła energii.

Introduction

Over the last decade the energy harvesting technology has been very intensively developed for self-powered mobile electronics. One of the most promising are systems that convert human-body motion to electricity. This was made possible due to reducing the power consumption of modern wearable electronic devices. There exist many of motion energy-harvesting techniques based on various piezoelectric. principles: physical triboelectric, electromagnetic, and electrostatic and others. However, unfortunately, the direction of mechanical movement, which can be harvested by a triboelectric [1] or piezoelectric [2] energy generator, is usually limited to a single direction. Therefore, the development of devices that do not depend on the direction of movement is very popular in the market [3]. In addition, due to small efficiency of each of transformation principles, many systems work simultaneously using multiple conversion methods.

The massive development of the world electronic technology follows a general trend of miniaturization, portability and functionality. The development of mobile phones is a typical example of miniaturization, from the transistors based on huge-size machines, to solid state MOSFET based on handhold cell phones or smart watches with communication functionality. Such small size electronic devices operate at ultralow power consumption, making it possible to be powered by the energy harvested from our living environment [1]. New technologies that can harvest energy from the environment as sustainable self-sufficient micro-power sources are a newly emerging field of nanoenergy, which is connected with applications of nanomaterials and nanotechnology for harvesting energy to power micro or nano-systems. We have mainly utilized two physical effects for harvesting small-magnitude mechanical energies: piezoelectric and triboelectric ones. The first of these is described quite well in the literature [2], so the second type of transducers will be considered.

Related works

The triboelectric (from the Greek tríbos - friction) effect is the process of the flow of electric charge from one material to another surface when they come into contact with each other. It is one of the types of so-called "contact electrification", when one body having a charge electrifies another, giving it this charge. Both bodies are electrified; Their charges are equal in magnitude and opposite in sign. For example, amber or ebonite can get an electrical charge by direct contact (friction) with the hair. Similar processes occur in the interaction of glass and silk, rubber and fur, cellophane and polyvinyl chloride.

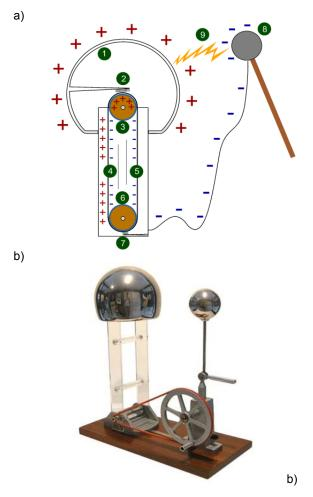


Fig. 1. The working mechanism (a) of Van de Graaf generator and real device (b). (1 - hollow metal sphere, 2 - upper electrode 3 - upper roller (for example an acrylic glass), 4 - side of the belt with positive charges, 5 - opposite side of belt, with negative charges, 6 - lower roller (metal), 7 - lower electrode (ground), 8 - spherical device with negative charges, 9 - spark produced by the difference of potentials.) [5].

The strength of this effect depends not only on the composition of the materials themselves, but also to some extent on the interaction of external factors: the humidity of the medium, the surrounding temperature, the roughness of the surfaces of the contacting substances, and so on.

The triboelectric effect, as the researchers have proved, does not arise from friction, as it was generally assumed before, but from contact of one material with another. Just one of these materials should be charged. Friction just leads to the appearance of the charge on the surface of rubbing materials.

This device (fig.1) consists of a rubber belt (or similar flexible dielectric material) moving along two rollers made from different materials, one of which is surrounded by a hollow metal ball [5]. Two electrodes (2) and (7) in the form of comb rows of sharp metal needles are located near the lower part of the lower roller and inside the sphere above the upper roller. The comb (2) is connected to the sphere, and the comb (7) is grounded.

The charging method is based on the triboelectric effect, so that a simple contact of dissimilar materials causes the transfer of some electrons from one material to another. Since the material of the tape and rollers can be changed, the accumulated charge on the hollow metal sphere can be positive (lack of electron) or negative (excess electrons).

The most suitable materials for creating such a generator can be chosen on the basis of a triboelectric table in which all materials are ranked by the magnitude and type of charge that appears on their surface during friction.

There are four fundamental modes of operation of triboelectric generators.

1. Vertical separation mode contacts

As an example, let us consider the simplest construction of TENG (Figure 2a) [1]. Two dissimilar dielectric films face each other, on the upper and lower surfaces of which electrodes are located. The physical contact of two dielectric films leads to the accumulation of an opposite charge on their surface. When the external force separates these two surfaces from each other (leads to an increase in the gap between them) a potential drop is created. If two electrodes are electrically connected to the load, the free electrons from one electrode will flow to the other electrode to create an opposite potential that balances the electrostatic field on the electrodes [6].

2.Lateral sliding mode

Let us consider a generator of similar structure, suitable for the mode of separation of contacts. When two dielectric films are in contact, the parallel sliding of two surfaces also creates triboelectric charges on both surfaces (Fig. 2b) [9]. In this case, the transverse polarization arises along the sliding direction, which leads to the flow of electrons to the upper and lower electrodes, and they completely compensate for the field created by the triboelectric charges. Periodic expansion and convergence of the two plates generate an alternating current at the output. This is a sliding mode of TENG. The slip can be a movement in a plane, a cylindrical rotation or a rotation of a disk. *3. Single electrode mode*

In some cases, the objects that are part of TENG cannot be electrically connected to the load, since they are mobile, such as a person walking on the ground. In order to generate the energy in such a case, TENG with a single electrode was created. This variant corresponds to an equivalent circuit in which the electrode on the bottom of the TENG is grounded (Figure 2c). If the size of TENG is finite, then the approximation or removal of the upper and lower objects will change the local distribution of the electric field, under which the electrons between the lower electrode and the ground exchange are exchanging [10].

4. Free triboelectric mode

In nature, moving objects are naturally charged due to contact with air or other objects (for example, shoes on the

floor). As a rule, the charges remain on the surface for several hours.

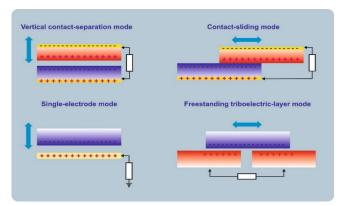


Fig.3. The four fundamental modes of triboelectric generators [1].

If we take two identical electrodes coated with a dielectric layer, the size of the electrodes, and the distance between them, will be the same as the size of the object moving above them, the approach or removal of the object to one or the other electrode will lead to an asymmetric charge distribution in the surrounding, compensating by this the local distribution of the potential (Fig. 2d) [11].

Table 1. Triboelectric Series for Some Common Materials Following a Tendency To Easily Lose Electrons (Positive) and To Gain Electrons (Negative) [7,8].

| Material name | Affinity nC/J | Material name | Affinity nC/J |
|--------------------------------------|------------------|-----------------------------------|------------------|
| Polyurethane foam | +60 | PET (mylar) cloth | -40 |
| Sorbothane | +58 | EVA rubber | -55 |
| Box sealing tape (BOPP) | +55 | Gum rubber | -60 |
| Hair, oily skin | +45 | Hot melt glue | -62 |
| Solid polyurethane, filled | +40 | Polystyrene | -70 |
| Magnesium fluoride (MgF2) | +35 | Nickel, Copper | |
| Nylon, dry skin | +30 | Polyimide | -70 |
| Machine oil | +29 | Silicones | -72 |
| Nylatron (nylon filled with MoS2) | +28 | Vinyl: flexible | -75 |
| Glass (soda) | +25 | Carton-sealing tape (BOPP) | -85 |
| Aluminum | | Olefins: LDPE, HDPE, PP | -90 |
| Paper (uncoated copy) | +10 | Cellulose nitrate | -93 |
| Wood (pine) | +7 | Office tape backing | -95 |
| GE brand Silicone II | +6 | UHMWPE | -95 |
| Cotton | +5 | Neoprene (polychloroprene) | -98 |
| Nitrile rubber | +3 | PVC (rigid vinyl) | -100 |
| Wool | 0 | Latex (natural) rubber | -105 |
| Steel | | Viton, filled | -117 |
| Polycarbonate | -5 | Epichlorohydrin rubber, filled | -118 |
| ABS | -5 | Santoprene rubber | -120 |
| Acrylic (polymethyl methacrylate) | -10 | Hypalon rubber, filled | -130 |
| Epoxy (circuit board) | -32 | Butyl rubber, filled | -135 |
| Styrene-butadiene rubber | -35 | EDPM rubber, filled | -140 |
| Solvent-based spray paints | -38 | Teflon | -190 |

The motion of electrons between pairs of electrodes creates the alternating current. The moving object should

not directly touch the upper dielectric layer of the electrodes, so that it is possible to arrange the rotation mode of the object without direct mechanical contact. In this case, deterioration of surfaces can be dramatically reduced.

One of the options for implementing and using a triboelectric nanogenerator (TAGG) for mobile systems is presented in [12]. The generator consists of three layers - a kapton (films of polyimide developed by the chemical company DuPont), PTFE films (polytetrafluoroethylene or Teflon) and aluminum foils bent into a zigzag structure (Fig. 3). The carrier is a kapton film. If we combine this structure in the form of an accordion, we get a five-layer triboelectric nanogenerator. With physical dimensions of 3.8cmx3.8cmx0.95cm, we obtain five active layers connected in parallel. The short-circuit current of such a generator is 0.65 mA, and the voltage at open contacts is 215 V. The surface and bulk density of energy is 9.76 mW/cm² and 10.24 mW/cm³, respectively, with an applied force of 400N. The main advantages of this structure are light weight (7g), good scalability, ease way for manufacturing, mechanical flexibility (easy to bend even with fingers), ease of integration in smart clothes, virtually unlimited term of operation. The principle of the generator is shown in Fig. 3. If the deformation is removed from the described structure, the two polymer films are removed from each other. Let the potential of one of the electrodes = 0. Then the potential of the second electrode can be defined as:

$U = \sigma \cdot d / \epsilon_0$

where, σ - is the triboelectric current density, *d* - is the distance between the plates and ϵ_0 is the permittivity of the vacuum.

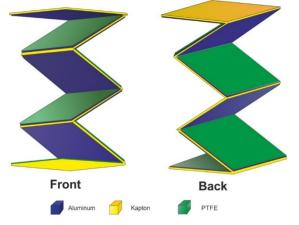


Fig. 3. The structure of a flexible multilayered TENG with five layers of units. The schematic view of a zigzag-shaped structure of the TENG [12]. (Polytetrafluoroethylene - PTFE).

The experimental data on the dependence of the maximum output power from the load resistance indicate that the optimum is at the $R_L = 1 M\Omega$. When a similar generator is embedded in the heel of the shoe, the power output is sufficient for powering several serial LEDs.

Today, the maximum energy density of triboelectric generators is 1200 W/m² or 490 kW/m³ with an efficiency of ~ 50-85%. As shown in [1], when optimizing the TANG parameters, these parameters can be increased by a factor of 10.

Based on the rate of development of triboelectric nanogenerators (only in one, 2013 year, their energy efficiency increased by 5 orders of magnitude [1]). It can be concluded that this kind of converters of mechanical energy into electrical is today the most efficient, and the most dynamically developing [13]. Of course, like any technology,

it has certain drawbacks. For example, a high TANG resistance results in low output currents. However, this is not critical, and can be easily overcome.

Energy harvesting system

To connect the primary converters (triboelectric, piezoelectric, photoelectric, etc.) to the load, special electronic circuits, called *Energy Harvesters*, have been developed. They allow to match the large output resistance of converters with low load resistance. Many of them (for example, tribo and piezoelectric) have an output voltage of hundreds of volts (and current in units or tens of microamperes), and for the supply of modern mobile electronics one needs some volts (typically 3.3-5 volts) and tens or hundreds of milliamps of current. The conversion of voltage (decrease or increase) is the main task of such converters. In addition, it is necessary to compensate for "throws" and voltage surges associated with the specificity of the conversion of the energy of human motion into the electric current.

In the case of long-term rest, you also need to provide the final system with a backup power source (for example, a Li-lon battery that must also be charged). To solve such a complex set of tasks, many manufacturers of analog electronics produce specific microcircuits and/or modules, a short list of which is given in Table 2.

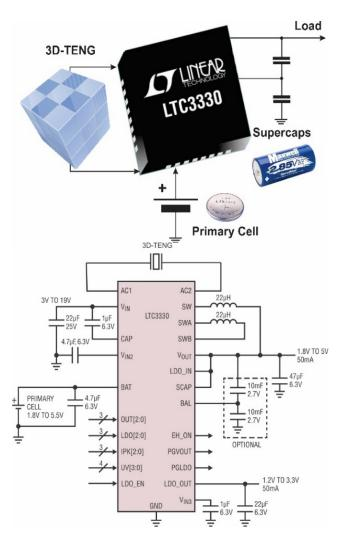


Fig. 4. Simplified (a) and more detailed (b) schematic of connection of 3D TENG to LTC3330 energy harvester circuit.

Let us consider the operation of the power management system using the example of the LTC3330 chip from Linear Technology [14]. In the presence of at least one current source, this chip provides power to the load from it instead of the battery CR2032 (which serves as a backup power source) (Fig.3).

To compensate for the transient processes, two supercapacitors with a capacity of 10 mF are connected to the output of the LTC3330 chip. They work on the principle of conventional capacitors, only with a very large capacity (if necessary, you can increase their number) [15]. Today, samples with a capacity of more than 3,000 Farad (for example, Nichicon, Maxwell Technologies, PowerStor/Eaton) are available in the market. The main advantages of ionistors, supercapacitors or ultracapacitors are high specific capacitance (8-10 Wh/kg and up to 10,000 W/kg), a very short charging time (1-10 seconds), almost unlimited charge-discharge cycles and work (1 million or 30,000h), a very high discharge current (> 2500A) and a wide operating temperature range (-40 to 65 ° C).

| R | loadmap and a | oplications of Nanogene | erators (2013-2022) | | |
|--|---|---|--|--------------------|--|
| For Mega power source | | Electricity generated by air flow, tires (hybrid) | Electricity generated by ro | oad and ocean wave | |
| If-powered system integrated with current technologies | | Ecological environment and climate wireless monitoring and sensing | Flexible electronics, touch screen technology, vital signs monitoring | | |
| Self-powered sensors integrated with current nanodevices | | Water, chemical sensing, gas/oil/water pipe monitoring, optoelectrochemical sensing | In-vivo blood glucose monitoring, Human body health monitoring network | | |
| Working as activeBridge vibrationsensorsmonitoring | | Infrastructure/traffic/earthquake monitoring | Microfluidic, in-vivo/in-vitro and medical bio sensing | | |
| Power source for low- consumption devices | Higher output, 3D integration. Harvest energy in water, with | NG/battery power pack, hybrid NGs harvesting mechanical, thermal, chemical energies | Power sources for small portable devices, like cell phone, MP3, sensor networks, mini-robotics; medical and bio-species monitoring | | |
| | 2013-2015 | 2015-2017 | 2017-2019 | 2019-2022 | |

Fig. 5. Proposed technology roadmap for nanogenerators (2012) [(Wang, 2014)].

Table 2. Specifications of some commercially available energy-harvesting modules

| Type of energy harvester | Product code | Output voltage range | Compatible sources | Manufacturer |
|--|------------------------------------|----------------------------|---|---|
| Multipurpose energy harvester | IC-744885 | 2.35–5 V | Solar cell, electromagnet, piezoelectric, thermoelectric generator | Wurth Electronics, Germany (http://www.we-online.com) |
| Energy harvester (Multipurpose) | Ener Chip EH CBC5300 | 3.6 V maximum | Photovoltaic cell, piezoelectric material, thermoelectric converter, etc | Cymbet Corporation, USA (http://www.cymbet.com) |
| Energy harvesting power management | SAE101A | 1.9-3.3V | Solar-Powered Internet of Things (IoT) Device Kit | Cypress Semiconductor (http://www.cypress.com) |
| Universal energy harvesters | EH301A, EH300, EH301, EH300A | 1.8–5.2 V | Piezoelectric, electromagnet, solar, THERMOELECTRIC | Advance Linear Devices, CA (http://www.aldinc.com) |
| Ultralow Power Energy Harvesting PMU with MPPT | ADP5091 | 1.5V - 3.6V | DC power from PV cells or TEGs | Analog Devices, USA (http://www.analog.com) |
| Ultra-low power boost converter with battery management and autonomous power path multi-plexing | bq25505, bq25570, bq25504 | V _{IN} ≥ 330 mV | Ultra-low power boost converter with battery management and autonomous power path multi- plexing | Texas Instruments, USA (http://www.ti.com) |
| Nanopower Buck- Boost DC/DC with Energy Harvesting Battery Charger | LTC3330 LTC3331 | 3.0V to 19V Buck DC/DC | Piezoelectric, Solar, Magnetic | Linear Technology, USA (http://www.linear.com) |
| 915MHz RF Powerharvester™ Receivers | P1110 P2110 | 0-4.2V | Directed or ambient RF energy | Powercast, USA (http://www.powercastco.com/) |
| Ultra-low power energy harvester and battery charger with embedded MPPT and LDOs | SPV1050 | 1.8 V and 3.3 V output | PV cells and TEG harvesting sources from 75 mV up to 18 V. | STMicroelectronics, USA (http://www.st.com) |
| Energy-Harvesting Charger and Protector | MAX17710 | 1.8V, 2.3V, or 3.3V LDO | Complete Power-Management IC Dedicated to Energy Harvesting | Maxim Integrated (http://www.maximintegrated.com) |

Conclusions

Today's portable electronics needs efficient and affordable power supplies. One of the most promising propositions is a triboelectricity. The main advantage of this type of energy is the cheapness and the possibility of fixing into moving mechanical objects and systems. Particularly relevant will be the creation of special generators on triboelectricity, which are adapted to a specific energy supply system. Especially promising are triboelectric generators based on nano technologies, made using 3D printing technology. The effectiveness of the operation of such a system will be significantly increased, in the case when it will appear as an additional one and control will be carried out through specialized electronic modules. The number and capabilities of these modules on the present day are widely represented on the market of electronic components and their list continues to be expanded.

Authors: Olexandr Molnar, Ph.D., ass. prof., Uzhhorod National University, Department of the Physics of Semiconductors, Ukraine, <u>alex.molnar@uzhnu.edu.ua</u>; Vitaly Gerasimov, Ph.D., ass.prof., Mukachevo State University, Faculty of Economics, Management and Engineering, Department of Light Industry, Ukraine, <u>vitgerv@gmail.com</u>; Igor Piotr Kurytnik, prof., dr hab. inż., State Higher School in Oswiecim, <u>igor.kurytnik@pwsz-oswiecim.edu.pl</u>

REFERENCES

- Wang Z.L., Triboelectric nanogenerators as new energy technology and self-powered sensors, *Principles, problems* and perspectives. *Faraday Discuss.*, 176 (2014), 447–458, DOI: 10.1039/C4FD00159A.
- [2] Gritsenko A., Nikiforov V., Shchegolev T. Status and prospects of development of piezoelectric generators "Components and technologies", FineStreet, Russia: St. Petersburg, 9 (2012), 63-68

- [3] Daewon Kim, Yura Oh, Byeong-Woon Hwang, Seung-Bae Jeon, Sang-Jae Park, Yang-Kyu Choi, Triboelectric Nanogenerator Based on the Internal Motion of Powder with a Package Structure Design, ACS Nano, 10(2016), 1017–1024
- [4] Vikrant Bhatnagar & Philip Owende, Energy harvesting for assistive and mobile applications, *Energy Science and Engineering*; 3 (2015), 153–173, DOI: 10.1002/ese3.63.
- [5] https://en.wikipedia.org/wiki/Van_de_Graaff_generator/
- [6] Wang S., Lin L., Wang Z.L., Nanoscale triboelectric-effectenabled energy conversion for sustainably powering portable electronics, *Nano Lett.*, 12(2012), 6339–6346
- [7] Davies D. K., Charge Generation on Dielectric Surfaces. J. Phys. D: Appl. Phys., 2(1969), 1533–1537
- [8] https://www.trifield.com/content/tribo-electric-series/
- [9] Wang S., Lin L., Xie Y., Jing Q., Niu S., Wang Z.L., Slidingtriboelectric nanogenerators based on in-plane chargeseparation mechanism., *Nano Lett.*, 13(2013),No5, 2226–2233
- [10] Yang Y., Zhou Y.S., Zhang H., Liu Y., Lee S., Wang Z.L., A single-electrode based triboelectric nanogenerator as selfpowered tracking system., *Adv. Mater.*, 25(2013), No 45, 6594–6601.
- [11]Wang S., Xie Y., Niu S., Lin L., Wang Z.L., Freestanding triboelectric-layer-based nanogenerators for harvesting energy from a moving object or human motion in contact and noncontact modes, *Adv. Mater.*, 26(2014), No 18, 2818–2824
- [12] Bai Peng, Zhu Guang, Lin Zong-Hong, Jing Qingshen, Chen Jun, Zhang Gong, Ma Jusheng and Wang Zhong Lin, Integrated multi-layered triboelectric nanogenerator for harvesting biomechanical energy from human motions, Acs Nano, 7(2013), 3713–3719
- [13]Lia Munan, Porterb Alan L., Wang Zhong Lin, Evolutionary trend analysis of nanogenerator research based on a novel perspective of phased bibliographic coupling, *Nano Energy*, 34(2017), 93–102, DOI: 10.1016/j.nanoen.2017.02.020
- [14]<u>http://www.linear.com/product/LTC3330</u>, LTC3330 Nanopower Buck-Boost DC/DC with Energy Harvesting Battery Life Extender
- [15]https://en.wikipedia.org/wiki/Supercapacitor